

# Sydney Junior Rugby Union



# Annual Report 2018





## TABLE OF CONTENTS

TABLE OF CONTENTS	2
OFFICE BEARERS	3
CHAIRPERSON'S REPORT	5
INCOME STATEMENT	8
FINANCIAL POSITION	9
COMPETITION REPORT	10
MINIS REPORT	11
SOUTHERN ZONE REPORT	12
WESTERN ZONE REPORT	13
NORTHERN ZONE	15
SEVENS & GIRLS RUGBY REPORT	16
NSWJRU STATE CHAMPIONSHIPS	17
REPRESENTATIVE REPORT	18
REPRESENTATIVE TEAMS 2018	21
GRAND FINAL RESULTS	23
SUNDAY COMPETITION TABLES	24
FRIDAY COMPETITION TABLES	27



## **OFFICE BEARERS**

### **BOARD**

Katrina Oxenham CHAIRPERSON Owen Finegan Michelle Nisbet Sandy Basten PARTNERSHIPS SECRETARY/GIRLS FINANCE DIRECTOR Luke McCormack Tony Cooper Anthony Hunt MINIS RUGBY REPRESENTATIVE REPRESENTATIVE U6 to U9 RUGBY **RUGBY** Kate Page Angus James Nicole Roberts NORTHERN WESTERN SOUTHERN REPRESENTATIVE REPRESENTATIVE REPRESENTATIVE

#### **NON-EXECUTIVE**

Adrian Larson
COMPETITION
MANAGER

Susan Stenning COMPETITION ADMIN Tricia Waters
COMPETITION
ADMIN

Phil Waugh AMBASSOR

## **JUDICIARY**

Mark Ashurst Tina Brunton Dougal Geddes

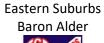
Andrew Hourigan Cameron Player Chris Shaw

### SJRU Board Meeting Attendance

<b>3</b>			
Katrina Oxenham	8/9	Luke Thiessen	2/3
Owen Finegan	5/9	Luke McCormack	4/6
Michelle Nisbet	9/9	Kate Page	6/6
Sandy Basten	9/9	Angus James	7/9
Tricia Waters	6/6	Nicole Roberts	9/9
Anthony Hunt	9/9	Dennis Nothdurft	2/2
Tony Cooper	8/9		

## **OFFICE BEARERS**

## **Districts Presidents**





## Eastwood District Michael Larkin



## Gordon Brad Harrison



Manly James Forsyth



Northern Suburbs



Parramatta Daniel Smith



Penrith Chris Hicks



Randwick David Caple



Southern Districts



Sydney University Fergus Duncan



Warringah Sue Barry-Cotter

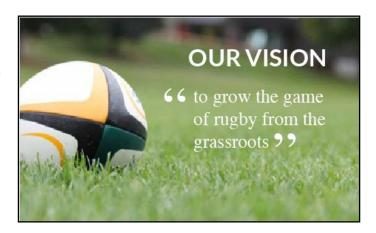


West Harbour Siobhan Seiuli



## **CHAIRPERSON'S REPORT**

On behalf of the Sydney Junior Rugby Union (SJRU), thank you to all Clubs and Districts and respective members for their involvement in junior rugby union during the 2018 season.



In 2018, we appointed a predominantly new Board of Directors, who have proven to be progressive, collaborative and working towards the similar outcome to achieve our Strategic Vision, to 'Grow the Game form the Grassroots'. I would like to take this opportunity to thank each Director for their involvement and time commitment to junior Rugby Union, and their approach throughout the season. The Directors come from right across Sydney, and we have had inclusive representation and the voice of our 60 clubs have been heard at Board level through the dedication of the directors in ensuring this occurred. See Board Chart.

I would also like to thank the Planning Advisory Group (PAG), for their continued involvement in 2018, meeting regularly at Rugby AU, to discuss their respective districts and share their rugby knowledge and opinions with each other. This group has been a successful and influential group of enthusiasts, who have shaped some significant progress in junior rugby, and I thank all the members who devoted time to this important initiative.

The Sydney Junior Rugby Union has continued its management of all aspects of junior rugby in Sydney, and remains the largest union nationally, with the actual grassroots its focus. We have continued throughout the season to facilitate meaningful competitions for all players, from U6's through to Opens. Our participation rates have remained strong, at almost 12,000 players, and we have also experienced significant growth in Girls Sevens competitions. We have delivered 16 weeks of

Rugby, culminating in grand finals and then further selection to pathways opportunities. We have supported our clubs and districts and been the governing body for all aspects of the game and associations. We have shared the same passion as our constituents for the game and for the development of junior players, in achieving enjoyment in the sport.

When I started this role two years ago, there were several aspects of the Sydney Junior Rugby Union, that needed attention and development. With the support and work of our extensive rugby community, we have achieved much of these goals of two years ago, and junior rugby is on the path to continued growth and success.

We said then that the registration and competition system needed attention and we agitated for influencing change. We now have a capable app and live scoring functionality and a more enhanced system. We will continue to improve the technology and interactive components of the competition.

We had no strategic plan. We worked tirelessly to achieve a plan with key pillars and this guided our Board to keep a clear vision to Grow the Game from the Grassroots. This strategic plan will continue through to 2020 and we intend to achieve our visions in the manner we planned for.

We revised the SJRU Constitution, and remove gender inequalities, added some more up to date governance and clarity around aspects of our Constitution, ensuring the SJRU was a leader for our clubs in the adoption of a valid and relevant constitutional

document.

We said two years ago that we needed to actively address the perception of weight for age disparities in the years of accelerated growth. We went about collating accurate data to support the findings and collaborated with a more extensive subjective analytical study with Rugby AU, to determine best outcomes and application for junior rugby to ensure optimal player safety. We have implemented some mandatory assessments and we are certainly addressing the issue. This has been an extensive body of work and research, and we are the only code across Australia who have taken this concern and properly understood its complexity and addressed those concerns as best we could.

Two years ago we did not have a website. We now have a functional and very capable, professional website at <a href="www.sjru.com.au">www.sjru.com.au</a>. This has a plethora of resources within it and provides a face for Sydney Juniors to our rugby communities. We will continue to invest in the game and listen to what the clubs and districts need.

We have a healthy operating revenue, and have strategically invested in areas such as minis gala days, representative rugby tours and support for coaching and officiating.

The SJRU continues to support and assist junior rugby and engage with our clubs and districts to be guided by the immediate needs and future plans. I am proud of what we have achieved over the last few years, and excited about the future of the game and in particular of the foundation of the game, the grassroots.

We have again this season, been supported by some rugby greats, and Phil Waugh has continued as Ambassador for the SJRU. Phil presented the Sydney jerseys to all our elite players from U14's, U15's, U16's, Opens and the inaugural team of Girls representative players, at Rugby AU. We thank Phil for his involvement in the grassroots game and support of our aspiring players, as well as being the ambassador for the SJRU throughout 2018.

Owen Finegan has similarly supported the grassroots game and been an appointed Director on our Board for the second

successive year. Owen has been involved as an assessing coach in our new size for age implementation throughout this season, and been involved in orchestrating commercial partnerships for the SJRU. We thank Owen for his involvement, and continued focus on grassroots rugby.

The SJRU has been integral in conducting height and weight measures at State Championship competitions, and provided significant data for this important topic of weight and height based on age. With a continued partnership with Rugby AU, and the supporting studies, the SJRU progressed to implement findings and attempt to resolve the size for age concerns in junior rugby. There were mandatory assessments that occurred by Level 2 assessing coaches, right across Sydney, and genuine intentions to eradicate concerns around variances in size for age by addressing the issue as effectively as possible. Thank you to the Level 2 coaches involved, and to the rugby community, for their adherence to these assessments where necessary and to understanding that all efforts are being made to address potential concerns around this complex discussion, and provide a safe playing environment with optimal welfare and safety for our junior players.

We continued our close working relationships with the governing bodies in the game and formed a strong relationship with Rugby AU, where we hosted our All Club Meetings, our Board Meetings and our various representative jersey presentation evenings and ceremonies. Thank you to Rugby AU, for the use of the new facilities in Moore Park and for the unified approach to rugby through the simple gesture of venue utilisation. We also worked with respect to the size for age policies and procedures with Rugby AU, and are satisfied that this aspect of player safety and welfare required addressing and has been achieved in year one of its implementation.

We also saw further enhancements to player safety in the officiating of the game, with the advent of the Blue Card for concussion or suspected concussion. We saw a clear management of these types of injuries, with no increase in incidence of concussion across the season, however a more appropriate

management of suspected cases, and a more transparent process around the gradual return to play as required.

We worked alongside NSW Rugby Union throughout the season and saw the introduction of a new governance model for the game in this state. Sydney Junior Rugby Union continues to be a strong custodian of the game with a unique commitment to grassroots junior rugby and a focus on the development at this level, with a thorough understanding of the requirements of junior rugby in terms of enjoyment and participation and in growing our sport. We thank NSWRU for the involvement of their community team in conducting surveys, analysing data, assistance in some aspects of running our competitions and in the management of the competitions employee. For 2019, there will be a revised structure to how we manage competitions and all aspects of the junior game and how it is resourced effectively. We intend to have the support of NSWRU to determine together how this is optimally achieved.

We supported the women in rugby again this season, following on from our initial women in rugby event last year. The SJRU hosted some of our women who devote hours to the junior game and thanked them for their contributions. We attended the ladies day at a Waratahs home game, and enjoyed discussing the game, women in our sport, and the

opportunities to develop a Women's coterie in the coming seasons, where we can support rugby and enjoy the rugby experience on game day, in a similar way to the existing coteries that have been established.

To all the volunteers, the parents and the players that enjoy this great sport and have the associated passion for the game, thank you.

Rugby Union is a combative, skilful and truly international game and we look forward to working with our Clubs in further assisting where we can in developing all aspects of grassroots club rugby.

We will continue to improve the delivery of the competition, making it safe, inclusive and fair for all participants.

Thank you for the opportunity to chair the Sydney Junior Rugby Union for the last two years, it has been a pleasure. I will miss being at the helm and advocating positive change for the sport, but will play my part in supporting grassroots rugby from the sidelines in the years to come.

Thank you for your involvement and we look forward to the new Rugby season for 2019.

Katrina Oxenham CHAIRPERSON SYDNEY JUNIOR RUGBY UNION



## SYDNEY JUNIOR RUGBY UNION INC ABN 53 749 692 232

## INCOME STATEMENT FOR THE YEAR ENDED 30 SEPTEMBER 2018

	Note	2018 \$	2017 \$
INCOME			
Administration & Participation Fees		52,535.28	53,977.88
Other Income		1,826.18	8,624.32
Judiciary Income		2,550.00	700.00
Representative Income		56,938.01	40,615.73
First Aid Services		7,469.24	68,521.56
Sponsorship & Donations		15,050.00	14,800.00
Girls Rugby Income		31,137.57	29,157.07
		167,506.28	216,396.56
EXPENDITURE			
Auditor's Fees		5,327.27	4,500.00
Bad Debts Written Off		331.50	3,657.61
Bank Charges		1,428.82	1,927.34
Depreciation		-	1,464.79
Donations		-	200.00
Development		12,485.15	14,639.26
Doubtful Debts Provided For		-	2,702.00
Event & Competition Expenses		26,735.60	30,368.83
First Aid Services		7,536.97	56,801.19
Girls Rugby Expenses		32,827.74	29,157.07
Internet Costs		3,487.29	3,470.74
National Participation Fees		=	1,188.95
Board Expenses		6,735.43	13,462.63
Marketing & Promotional Expenses		10,000.00	-
Office Expenses		5,094.26	2,301.09
Representative Expenses		82,407.48	60,891.11
Rugby Connect Expenses		-	1,300.91
Website Development	_	<u> </u>	22,907.44
		194,397.51	250,940.96
Loss before income tax		(26,891.23)	(34,544.40)
Loss for the year		(26,891.23)	(34,544.40)
Retained earnings at the beginning of the			
financial year		298,985.85	333,530.25
Retained earnings at the end of the financial year		272,094.62	298,985.85

The accompanying notes form part of these financial statements. Page 2

## FINANCIAL POSITION

## SYDNEY JUNIOR RUGBY UNION INC ABN 53 749 692 232

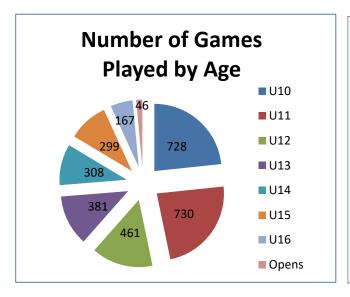
## BALANCE SHEET AS AT 30 SEPTEMBER 2018

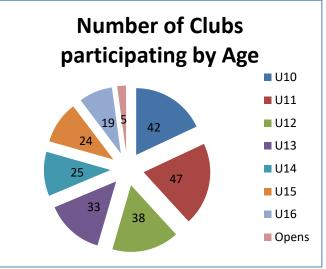
		2018	2017
	Note	\$	\$
ASSETS			
CURRENT ASSETS			
Cash and cash equivalents	3	246,333.90	314,888.78
Trade and other receivables	4	34,116.13	63,367.21
TOTAL CURRENT ASSETS	-	280,450.03	378,255.99
TOTAL ASSETS	-	280,450.03	378,255.99
LIABILITIES			
CURRENT LIABILITIES			
Trade and Other Payables	5	8,355.41	79,270.14
TOTAL CURRENT LIABILITIES	-	8,355.41	79,270.14
TOTAL LIABILITIES	-	8,355.41	79,270.14
NET ASSETS		272,094.62	298,985.85
MEMBERS' FUNDS			
Retained earnings	6	272,094.62	298,985.85
TOTAL MEMBERS' FUNDS	-	272,094.62	298,985.85

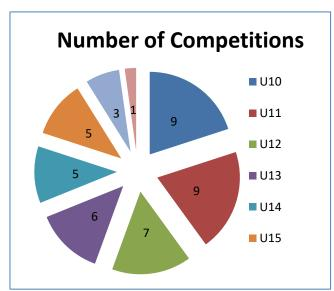
The accompanying notes form part of these financial statements.  $\mbox{Page 3}$ 

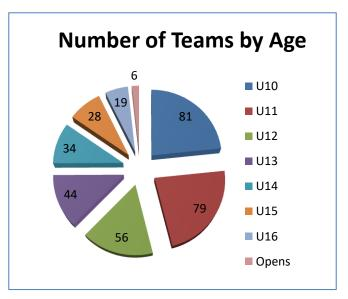
## **COMPETITION REPORT**

Friday Night & Sunday Competition Information









SJRU ran Friday Night & Sunday Competitions with 347 teams participating. With over 3120 games played throughout the season, we thank the tireless volunteers in the Clubs & Districts for providing an opportunity to get over 15,000 players playing Rugby during the hot and cold days during Winter.

Many Thanks to the SJRU Staff – Adrian Larson & Susan Stenning for their work during the season in all the administration that is needed to run the SJRU Competitions. Thank you to Tricia Waters who resigned from the Board to take over the Competition Admin role when Susan left. Thank you to Andrew Hutton for his assistance behind the scenes.

Thank you to the Katrina Oxenham & the Board for their assistance throughout the 2018 Season.

## **MINIS REPORT**

2018 saw the continuation of a strong, vibrant series of Minis competitions run across Sydney by local district organisations. As has been the case in recent years, there were seven Minis competitions run in Sydney – Southern Districts, Randwick/Eastern Suburbs, Inner West, Western Sydney, Eastwood, Gordon/Norths and Northern Beaches.

SJRU's role is to support these local competitions and I would like to thank and pay tribute to the District Minis Coordinators who put in so much time and effort to support Minis rugby in their local community. Similarly there are hard-working Minis Coordinators, Coaches, Managers, parents and of course all the players at clubs across Sydney who all contribute to the fun and engagement of Minis rugby in Sydney, and we are very grateful for all of their efforts. Referees are an essential part of rugby and we are also indebted to them for the great contribution they make. Minis rugby is one of the great training grounds for new young referees to learn the art of whistleblowing.



Each local competition is structured in the way that suits their clubs. Formats vary with competitions organised at a central venue, at a rotating venue, on a home/away basis, all of an age group playing at the same location or vertical streams playing at the same venue. Some districts experienced frustration with being able to finalise their draw early in the season but will be applying lessons from that in preparing their 2018 draw.

Girls made up a small but growing proportion of Minis players in 2017, a trend that most clubs are keen to encourage. In Under 6s and 7s many clubs had girls playing alongside boys, with the odd club being able to field girl-only teams in Minis age groups.

In 2018 SJRU was able to successfully organise an Inter-District Minis Gala Day. Participation was optional but pleasingly nearly every club in Sydney joined in. On August 4<sup>th</sup> at 9 different venues across Sydney, host clubs welcomed Minis teams from outside their district for a non-competitive rugby gala day, playing some 360 games between them.

This was a significant event on the SJRU calendar with lots of planning and organisation required. Congratulations to the District Minis Coordinators, Host Clubs, Travelling Clubs, Referees, parents and especially the players for the wonderful spirit they all showed in making this a fun and memorable occasion. We have already begun planning for the 2019 gala day!

There are also a number of invitational gala days for Minis run across Sydney, some being competitive and and some just for fun. These are significant events and we are grateful to the host clubs for their efforts in supporting the spirit of Minis rugby. This year we saw:

- King of the Hills (Under 8s and Under 9s)
- Harbord Harlequins Cup (Under 8s and Under 9s)
- Chatswood Challenge Cup (Under 8s and Under 9s)
- Dufficy Cup (Under 9s Hunters Hill)
- Tiger Cup (Under 6s and Under 7s Wahroonga)

Overall Minis rugby is alive and well in Sydney. There are thousands of players, officials, parents and supporters cheering on their team each weekend, showing that Minis rugby is all about fun and participation. The more we can support and encourage these players and their helpers, the better will be the future of our game.

Anthony Hunt - Director (Minis)



## **SOUTHERN ZONE REPORT**

What a year 2018 has been and what an honour to represent the Southern Zone. I have thoroughly enjoyed meeting such amazing and dedicated people in Rugby Land, from Club to District to Zone, within the SJRU and NSWRU. The opportunity to increase communication across all these entities has been extremely satisfying and I look forward to increasing this in the coming 12 months. If nothing else I believe 2018 showed us all how crucial communication is to the success of the game. There have been several highlights this year including an increase in participation in Selectors and Coach/Managers across the representative levels from the South which in turn assists the development of its players. The girls have continued their successes in 7's and now into the 15 a side teams with several representatives in the U15 and U17 girls teams.

I look forward to hopefully ensuring there are teams from Southern Zone entered into the 2019 Opens Competition whether it be from individual clubs, districts or even the Zone as we did not have any representation in this year's Sunday Competition for this age group.

The minis competition culminated in some fantastic Gala Days, coupled with participation in both the Waratahs and Wallabies March Pasts was very exciting for all and hopefully assists in the retention of players in the game.

Going forward into 2019 I would like to encourage the upskilling of our coaches to increase Level 1 and Level 2 numbers across the Zone. An increase in managers and parents who complete the Smart Rugby and even Assistant Referee courses also leads to improved professionalism across the sport.

I believe with increased communication, willingness to work with others, stronger district leadership, an increase in Senior Club involvement and improved coaching quality the end result will be an increase in player numbers and higher retention rates. I also recognize the refining of the Import Rule, Grading processes and Age dispensation as crucial to the success of 2019.

Thanks for a great year and looking forward to 2019.

For the Love of Rugby Nicole Roberts











## WESTERN ZONE REPORT

What a fantastic season of rugby across the Zone from Minis to Juniors!!

This is my first year in the role as Western Zone Rep and it's been awesome. I have had the opportunity to talk with Presidents, coaches, managers and parents each week about rugby in the West. Rugby is certainly well and truly alive and is producing some amazing Junior players.

#### **MINIS**

Our grassroots players have had a wonderful dry, winter of rugby. Minis in the Western Zone starts from U6 and continues to U9's, with some little ones starting as young 4yrs old!

I have the pleasure of coordinating a Western Sydney Minis Comp that sees 380 players from 35 teams within the Parramatta and Penrith Districts playing each week on a Sat morning at Central Venues across the 2 districts. Teams are streamed and allows for 2-3 clubs to be at one of 2 or 3 venues each week rather than home and away.

Wests Minis are at a centralised venue and play every Saturday at St Luke's Oval with all the minis coming together to play.

Eastwood District run a home and away system travelling from clubs each week including, Dural to Ryde to Pennant Hills to North Rocks. Minis had some great Gala Days hosted during the season by Redfield Rugby and Ryde Rugby. These are great days where Eastwood and the Western Sydney Minis join for a great day of rugby!

We also had the Inter-District Gala Day which saw minis families travelling to another district in Sydney for a fantastic day of rugby. I know many are already looking forward to next year. Thank you to Norwest, Rooty Hill and Ryde who hosted on the day.

Both Liverpool and Rouse Hill will be working hard to rebuild their clubs in 2019. Rouse Hill and Liverpool both had minis in 2017 but due to lack of numbers in 2018, joined forces with neighbouring clubs to ensure players kept playing.

Liverpool is in a fantastic location in between Camden and Southern District where many

players travel far and wide to play rugby. Next year, Liverpool hope to have U6's -U16's.

Rouse Hill will be looking to run teams in U6's-U10's. Rouse Hill hopes to fill the gap again between Norwest and Hawkesbury and Rooty Hill. With one of the biggest growth areas in Sydney on their doorsteps, Rouse Hill and Liverpool will work with neighbouring clubs to ensure kids are playing rugby!

We look forward to seeing more kids playing rugby for their local clubs in 2019.

#### **JUNIORS**

Exciting news in 2019, will see the U18's competition expanding to Saturday, as well as the SJRU Sunday competition!

U18 players no longer need to choose between rugby, league or soccer. They can now play rugby on a Saturday and Sunday!

Saturday will run in conjunction with the Colts program and players can have a run with their District team.

Sunday competition will still be run by SJRU and cater for those that can't play on a Saturday due to school or other commitments.

Player numbers are steady in Juniors across the Western Zone, especially in the U10, 11s and 12's age groups.

This year saw both Hills, Ryde and Northern Barbarians enter in 2 teams into U13s and Penrith, Rooty Hill, Blacktown, Wests and Dural with 1. Norwest and Hawkesbury joined forces in the U13s. Great to see the spirit of rugby amongst clubs to ensure kids keep playing rugby.

Sadly, numbers are decreasing from U14s-U18's due to school commitments, however, we really encourage boys and girls to get involved in both Club and School rugby as it improves the skills and development of the players. Hopefully, with the U18 competition, may see kids coming back to the game.

### *REPRESENTATIVE*

The Western Zone saw great success this year at the State Championships with the Zone taking out a number of Titles, from U12's to U17's in both girls and boys!

Congratulations to those players selected to represent the Zone, Sydney and Gen Blue in 2018. A special mention to the girls from the Western Zone who represented NSW in the game at Ballymore. What an amazing achievement and experience!

### Rep Transferring and Import Rule

Zone Presidents have been working hard this season with each other to ensure players are not travelling too far away from home or from their mates, where they should be playing for their local club. It's important players, parents and coaches are aware of the Rules in place and the impact it has when a Representative player moves clubs or districts. Especially if it's not just one player and a whole team folds as a result of those multiple players moving.

We hope that in 2019, we see less player movements across Clubs and Districts, ensuring strength in the Districts of the Zone.

#### SIDELINES in 2019

I would love to see in 2019:

- All coaches with a minimum Level 1. It is imperative that as a Zone, we ensure our players are getting the best coaching possible, from Minis to Seniors
- Those coaches that are already Level 1, upskilling to Level 2. The Zone could then ensure they also have good representation in the coaching ranks at Representative level across the Districts.
- Parents and Managers completing their Smart Rugby or even the Assistant Referee Courses.
- Young players (13yrs or older) or Parents becoming referees.
- Ensuring sideline behaviour is always positive and non-abusive towards players, officials or volunteers.
- Clubs providing a Summary of the Rules and Expectations to every player, parent, coach and supporter!

These will help to ensure as a Zone, we are educated in the game of Rugby and enjoy the game we all so love!

Here's to 2019 Rugby Season! Yours in Rugby Kate Page











## NORTHERN ZONE













## **SEVENS & GIRLS RUGBY REPORT**

2018 has seen girls and women's rugby grow exponentially across Sydney and Sydney Juniors has seen a significant grown in the junior ranks particularly across the u10 and u12 age group. SJRU kicked of the season with Wave 1 sizzling 7's across term 1 and comprised around 32 teams of girls from U12 to U18.

The first round of Sizzling 7's Rugby was a warm Saturday evening and it was an absolute joy to see so many people involved and supporting the girls in their love of the game. As with any first round there were a few teething problems and SJRU worked closely with NSWRU to smooth out the creases. Wave 1 Finals were hosted at West Juniors at St Lukes Concord and was a wonderfully successful end to a lovely summer of rugby.

In Wave 2 we saw that grow to 59 teams and the U10 girls joined the competition. The proposal to split into 2 zones was progressed and we ran the Northern Zone and the Western Zone, which incorporated teams from the Southern Zone. The success of the zone formation was better for most clubs and teams, the benefit being reduced travel for a lot of teams, however the downside was a reduction in variety. As the competition grows in the coming years we expect to see more teams join from each zone which will alleviate the issue of lack of variety.

Frosty 7's was indeed frosty with rugby played on some of the coldest Saturday nights in years. The girls showed their enormous dedication, commitment and team spirit. A credit to them and the clubs they play for.

The Frosty 7's Finals were again hosted by West Juniors at St Lukes Concord the Northern and Western Zone came together. Once again we offered Village Club teams involved in Frosty 7s the opportunity to play off in a competition structure to be crowned 7s Champions in overall age group brackets. Structured 7s competition formats have also been successful in helping girls hone their skills and build confidence in contact. This approach was also evident by the number of girls teams who competed in the 2018 NSW Rugby 7s State Championships, held in October up in Tuncurry for age brackets Under 13s and Under 17s. Congratulations to all the players, teams, village club administers/ volunteers and referees that made for a successful 2018 Rugby 7's season. In particular, thank you to all of the support staff every Saturday, the back of house support from Caitlin Aquilina, Bippy Power, Susan Stenning, Tricia Waters and Andrew Hill for all their efforts and energy in supporting the growth of 7's.

Michelle Nisbet, SJRU Director Girls Rugby/7s



## **NSWJRU STATE CHAMPIONSHIPS**

The NSWJRU State Championships are the first step in the representative pathway for our junior club rugby players. Our U10's & U11's are called development tournaments and are designed to give a multitude of players the experience of reps without the stress of playing in a finals series. Our U12's to Opens all compete for the title of State Champions.

The NSW Junior Rugby Union State Championships are held over the June Long Weekend. This weekend is a showcase of the talent and aspiring players within the SJRU and NSW Country Competitions. Thank you to the hosting Venues for providing a wonderful weekend for the age groups.

U10's

Sunday 22 July hosted by Narrabeen Rugby Club at North Narrabeen Reserve Narrabeen

**U11's** 

9 & 10 June hosted by Lindfield Junior Rugby Club at Koola Park East Killara

U12's

9-11 June hosted by Camden Rugby Park at Camden Rugby Park

State Championship Winners: Parramatta

U13's

9-11 June hosted by Nelson Bay Rugby Club at Tomaree #1 Field & Fingal Bay Oval Port Stephens.

State Championship Winners: Parramatta

**U14's** 

9-11 June hosted by Orange Emus & Orange City Rugby Clubs at Endeavour Park Orange

State Championship Winners: Penrith

U15's Boys 9-11 June hosted by Wests Juniors at St Luke's Oval & Concord Oval

State Championship Winners: Northern Suburbs

U15's Girls 9-11 June hosted by Wests Juniors at St Luke's Oval & Concord Oval

State Championship Winners: Randwick / Parramatta

U16's 9-11 June hosted by Drummoyne Rugby Club at Drummoyne Oval & Taplin Oval Drummoyne

State Championship Winners: Gordon

U17's Girls 9-11 June hosted by Wests Juniors at St Luke's Oval & Concord Oval

State Championship Winners: West Harbour

U17's Boys 9-11 June hosted by Wests Juniors at St Luke's Oval & Concord Oval

State Championship Winners: Manly

## REPRESENTATIVE REPORT

The 2018 Representative program was designed to build upon the progress we made in 2017 in aligning the SJRU pathway with the various Rugby AU, NSW Rugby Gen Blue programs. At the outset I'd sincerely like to thank all the Coaches, Managers, Physios, S&C staff and the Independent Selectors that volunteered time throughout the season, in support of all the boys and girls involved in pathways rugby. The Representative team tables following this report denote many of the names of volunteers involved.

### **NSWJRU State Championships**

The first step in the Representative XVs pathway was the NSWJRU State Championships (U12 to U17 with U10s and U11s holding Gala / Development day formats) which kicked off in early June. This year we had the following venues host State Championships and the winners are denoted in the following table. As always wet weather presented its usual challenges in the lead up to the event. Notwithstanding our host venues were amazing in organizing contingencies to find a way to provide a wonderful weekend of representative rugby across multiple venues.

To that end I'd like to thank all our State Championship hosts and their wonderful volunteers – we couldn't do these type of events without your efforts.

State Championship Winners 2018			
Under 12 Boys	Parramatta		
Under 13 Boys	Parramatta		
Under 14 Boys	Penrith		
Under 15 Boys	Northern Suburbs		
Under 15 Girls	Randwick / Parramatta		
Under 16 Boys	Gordon		
Under 17 Boys	Manly		
Under 17 Girls	West Harbour		
Opens (Sydney vs. Country)	Sydney		

Due to the nature of this year's representative calendar NSWJRU moved the U18 Sydney vs NSW Country game to the Finals Monday slot of the State Champs at Concord. This game had much more at stake than bragging rights or player selections to the NSWJRU State teams – the winning coaching team would also get the coaching gig for the NSWJRU I team. Sydney won the game meaning the coaching team of Mark Houston, Brett Fawcett & Mark Rechner assumed the NSWJRU I role and the NSW Country crew took over the NSWJRU II team.

Sydney U18 vs NSW Country U18 results

U18 (Michael Brial Cup) SJRU 25 defeated CJRU 15

### Regionals

The Representative calendar continued for other age groups with the NSW Regionals which were again hosted by Hunters Hill at Boronia Park. My thanks to the Hunters Hill Rugby Club and its team of volunteers for making this weekend a success. These games are primarily trials for the respective Sydney and Country teams in the U14, U15 & U16 age groups. This carnival is always one of the most enjoyable with high quality rugby and further selections opportunities adding to the drama.

Northern Zone which is a combination of boys selected from across Gordon, Northern Suburbs, Manly and Warringah Districts took out the titles in both the U15's and U16's age groups in 2018.

### **U16 Invitationals**

Our CJRU and SJRU U16 teams were selected and then competed in the NSW Invitational against two NSW Schools teams at Narrabeen. This is a selection trial for the two NSW teams that would compete in the U16's Nationals at the Southport School on the Gold Coast in late September. I am pleased to say that the Sydney U16 team did very well and a number of lads were selected into the two NSW teams. These type of selections are a great validation of the junior club pathway, congratulations to all the boys that participated and did Sydney Juniors proud.

### Sydney U16 vs NSW Country U16 results

U16's (Ella Cup) SJRU 42 defeated CJRU 21

From here we ventured out to Scully Park, Tamworth a few weeks later where Central North were our very welcoming hosts for the annual City vs Country games. This year we had an added bonus of the U16 NSWJRU Presidents XV playing against NSW Country U16s (as Sydney and Country U16s had played each other already) which was a fantastic addition to this traditional fixture.

#### City vs Country results

- U14's (Tim Gavin Shield) SJRU 40 defeated CJRU 10
- U15's (Steve Tuynman Cup) SJRU 28 defeated CJRU 24
- U16's NSWJRU Presidents XV 34 defeated CJRU 24
- U17's Girls (Grace Hamilton Shield) CJRU 27 defeated SJRU 15

### Girls XVs Rugby

Off the back of growing participation and interest in Girls 7s rugby in 2017 we selected an inaugural Girls Under 17 XVs rugby team that trained and went onto play Country girls in Bathurst at the 2017 City Country Championship.

In 2018 as part of the pathways development process we included girls Under 15 and Under 17 XV a side team's within the NSWJRU State Championships format on the June long weekend. In the Under 17s age group we had representation from the Central Coast, Gordon, Hunter, Illawarra, Randwick/Parramatta and West Harbour districts. Whilst in the Under 15s age group we had representation from district teams drawn from the Central Coast, Central North, Gordon, Hunter, Randwick/Parramatta and Illawarra.

The girl's teams where kindly hosted by West Harbour at St Lukes, Concord and shared in the same tournament atmosphere as the Under 15s boys.

Following the June long weekend, the Sydney Selectors announced two train-on squads in both girls age groups (U15s and U17s) to continue training that would go onto be selected in Sydney representative teams to take on Country up at Tamworth on the 5<sup>th</sup> of August.

Unfortunately for logistical reasons the Country U15s could not field a team, which left our U15s Sydney girls without a game that weekend. Not to worry, as Kim Schuck the Competition Manager of Brisbane Junior Rugby Union kindly came to the party enabling us to arrange games for the girls on

Sunday 16<sup>th</sup> of September. This was a real highlight for the girls and will hopefully become a bigger fixture to include NSW Country and ACT, with potential to expand to State teams in future years.

Sydney Juniors Girls vs. Brisbane Junior Girls results

- U15 Sydney Girls 35 defeated Brisbane Girls 24
- U17 Sydney Girls 26 defeated Brisbane Girls 7



Further details on all SJRU Rep Teams can be found at https://www.sjru.com.au/team-announcements/ and or http://www.nswjuniors.com.au/rep.html

There are always so many people to thank, and I apologize if I miss anyone, but I would be remise if I didn't acknowledge the efforts of Lucas Thiessen, Luke McCormack, Kerry Brady, Susan Stenning, Tricia Waters, Ben Gregory, Matt Evrard and Mark Green. A very special thank you also to Nicole Roberts, Kate Page and Michelle Nisbett for their energy and efforts across their respective SJRU Director Zone and Girls Rugby portfolios your support and dedication to the junior rugby pathways program was very much appreciated. I'd also like to especially thank our Chairperson Katrina Oxenham (SJRU) and all other SJRU Directors for their support and consideration of the continued development of the Prep Pathways Program and especially the fledgling Girls XVs pathway program at this formative stage.

Tony Cooper Director of Representatives

## **REPRESENTATIVE TEAMS 2018**

## U14 Sydney Team

	/ /	
Tevita Junior	Alatini	Penrith
Daniel	Andrews	Eastwood
Jakob	Biet	Gordon
Ollie	Cummins	Manly
Ben	Di Staso	Manly
Uaale	Elisara	Penrith
Genesis	Fekitoa	Parramatta
Oniti	Finau	West Harbour
Ezra	Gosche	Penrith
Siotame	Hansen	Penrith
Isaiah	Katoa	Penrith
Alexander	Macdonald	Eastwood
Manako	Manase	West Harbour
Silas Mose	Mose	Penrith
Henry	Murray	Norths
Oscar	Ortalani	Sydney University
Talanoa	Penitani	Randwick
Jett	Peters	Eastwood
Indiana	Rice	Southern Districts
Kai	Roberts	Randwick
Will	Rohrsheim	Norths
Eli	Sagala	Gordon
Archie	Saunders	Warringah

Head Coach: Luke Mccormack

Assistant Coaches: Andrew Skelly & Glen Pilcher

S&C Coach: Andrew Blewman

## U15 Sydney Team

Hugh	Bell	MNZ
Jack	Bowen	MNZ
Paddy	Burns	MWZ
Jonathan	Chan	BaaBaas
Jack	Comesky	BaaBaas
Thomas	Goddard	MWZ
Will	Granger	MNZ
Tyson	Jackson	MWZ
Ben	Kafer	BaaBaas
John	McCaffrey	BaaBaas
Henry	O'Donnell	MNZ
Lachlan	Park	MWZ
Henry	Roberts	MNZ
Siafolao	Siatolau	MWZ
Ned	Slack-Smith	MNZ
Cameron	Stanford	MWZ
Samual	Taber	MWZ
Harrison	Usher	MWZ
Joedi	Vula	BaaBaas
Kai	Wilson	MNZ
Teddy	Wilson	MNZ
Luke	Woolford	MNZ
Dion	Yazdani	MNZ
		211122

Head Coach: Scott Saunders 0414 905 277
Assistant Coaches: Murray Hooper & Adam Domkin

Manager: Warren Park

## **U15 Girls Sydney Team**

Tyla	Amiatu	Parramatta
Rayven-Jodeci	Boyce	West's
Scarlet	Brett	Gordon
Ally	Bullman	Gordon
Hollie	Cameron	Gordon
Rueben	Cherrington	Randwick
Aisha	Fong	West's
Fili	Fono	Parramatta
Joiful	Fotu-Moala	Randwick
Amy	Kellett	Parramatta
Betty	Koula	Randwick
Hana	Laufale	West's
Naomi	Mauu	Gordon
Fallon	McHugh	Gordon
Ava	Osland	Gordon
Alison	Piper	Gordon
Penina	Solofa	Parramatta
Madeleine	Sora	Parramatta
Jesse	Southwell	Randwick
Kalesita	Tausala	Parramatta
Bienne	Terita	Randwick
Ella	Tobin	Gordon
Cassey	Tohi-Hiku	West's
Bronti	Westaway	Randwick
Caitlin	Winslade	Gordon
Usad Casala	6 . 6 .	

Head Coach: Craig Roberts
Manager: Dion Epplett

Assistant Coach: Tamatea Ammann, Jake Osborne

& Kyle Nettleton

## **REPRESENTATIVE TEAMS 2018**

U16 Sydney Team

Tyler	Afoa	MSZ
Aisea	Aholelei	MNZ
Luca	Antico	MNZ
Isaiah	Apeseera	BaaBaas
Adrian	Brown	MWZ
Andrew	Collins	BaaBaas
Tom	Douglas	MNZ
Hong	Duncan	MSZ
Tom	Easy	BaaBaas
Oscar	Enasio	MNZ
Angus	Fahy	MSZ
Liam	Jones	MWZ
Oliver	Longhi	MNZ
Thomas	Maka	MNZ
Luke	Males	MWZ
Tyreece	Matangi	MNZ
Connor	Montgomery	MNZ
Curtis	Palmer	MSZ
Tom	Sigraeves	BaaBaas
Dan	Stovold	MWZ
Ron	Volkman	MSZ
Mitch	Wheals	MNZ
Jerome	Williams	MNZ

Coaches: Michael Taylor / Brad Harrison

Manager: **Tony Cooper** 

## U17 Girls Sydney Team

Evita	Soakai	Blacktown
Tiana	Fasavalu-Faamausilli	Wests
Tyra	Gristwood	Wests
Emily	Tiernan	Wests
Kaea	Murphy	Wests
Ashleigh	Coghill	Gordon
Charlize	Grace	Gordon
Faliki	Pohiva	Blacktown
Adi Melaia (Grace)	Tokabobo	Wests
Piper	Duck	Gordon
Teagan	Toa Toa	Blacktown
Tia	Hinds	Randwick
Gardinia	Faalogo	Wests
Grace	Cooper	Burraneer
Mackenzie	Cooper	Gordon
Paris	Makene Stone	Blacktown
Mareva	Swann	Burraneer
Sophie	Tobin	Gordon
Louise	Sheridan	Forest
Haylee	Hifo	Parramatta
Mia	Enright-Bullock	Randwick
Jasmine	Hynes	Burraneer
Prasana	Harrison	Gordon
Charlotte	Goldman	Gordon
Caitlin	Young	Gordon

Coaches:: Kieran Tobin / Chris Cooper

Manager: **Yvette Stening** 

## U18 Sydney Team

David	Aguirre	West Harbour
Will	Bremner	Gordon
Maclean	Dombkins	Northern Suburbs
Max	Douglas	Manly
Wilson	Dulieu	Eastern Suburbs
Nathaniel	Endemann	Northern Suburbs
Faiva	Faiva	Parramatta
Tyreese	Figota	Eastwood
Liam	Heka	Eastwood
Ngalu	Ikani	West Harbour
Liam	Janson	Northern Suburbs
Joshua	Lambert	Eastwood
Thomas	Latu	Sydney University
Tristan	Leffers	Northern Suburbs
Reihana	Leui'i	Sydney University
Giorgio	Leventis	Lane Cove
Lachlan	Lowick	Forest
Dan	Lucky	Eastwood
Jesse	MacKinnon	Southern Districts
Nathaniel	Panozzo	Gordon
Jessie	Robertson	Parramatta
Netane	Talanoa	Sydney University
Joshua	Tuiono	Western Sydney Ba
Jack	Walsh	Manly
Alexander	Wallington	Eastern Suburbs
Oliver	Wheatley	Eastwood
		1

Coaches: Mark Housten / Brett Fawcett Manager: Mark Rechner

## **GRAND FINAL RESULTS**

## **Sunday Competition**

Grade	Home Team	Score	Result	Away Team	Score	Venue
Opens	Newport Breakers	42	def	Gordon Barbarians	0	Pittwater Rugby Park
U10A	Blacktown	22	def	Hills	7	Mittigar Reserve No 1
U10B	Bays	5	def by	Manly Roos	7	Mittigar Reserve No 1
U10C	Drummoyne	15	def by	Hunters Hill Black	21	Mittigar Reserve No 1
U10D	Narrabeen	7	def	Sylvania	0	Mittigar Reserve No 1
U10E1	Balmain Black	5	def by	Blue Mountains	7	Mittigar Reserve No 1
U10E2	Oatley	15	def by	Northern Barbarians	19	Mittigar Reserve No 1
U10F	Bays	12	def by	Manly Roos	19	Mittigar Reserve No 1
U10G	Norths Pirates Black	14	def by	Petersham	20	Mittigar Reserve No 1
U10H	Lane Cove Blue	41	def	Lindfield Highlanders	7	Mittigar Reserve No 1
U11A	Oatley	21	def	Seaforth Raiders	7	Cliff Oval No 1
U11B	Hills	14	def by	Wahroonga Blacks	36	Cliff Oval No 1
U11C	Allambie Jets	43	def	St Ives	5	Cliff Oval No 1
U11D	Hornsby	26	def by	Western Raptors	29	Cliff Oval No 1
U11E	Newport Dolphins	10	def by	Easts Wallaroos	19	Cliff Oval No 1
U11F	Wahroonga Gold	12	def by	Pittwater	17	Cliff Oval No 1
U11G	Hawkesbury Valley	35	def	Mosman Dolphins	7	Cliff Oval No 1
U11H	Lane Cove Blue	12	def	Bays	10	Cliff Oval No 1
U12A	Rockdale	17	def by	Blacktown	21	Alwyn Lindfield Reserve
U12B	Seaforth Raiders	17	def by	Central Eastwood	31	Alwyn Lindfield Reserve
U12C	Hawkesbury Valley	29	def	Wests	12	Alwyn Lindfield Reserve
U12D	Petersham	60	def	Burraneer	21	Alwyn Lindfield Reserve
U12E	Balmain Gold	17	def by	Clovelly	26	Alwyn Lindfield Reserve
U12F	Wakehurst	17	def by	Bays	26	Alwyn Lindfield Reserve
U13A	Penrith RSL	7	def by	Hills	38	St Lukes North
U13B	Forest 2018	14	def	Vikings Gold	7	St Lukes North
U13C	Rocks Barbarians Black	17	def	Newport Breakers	15	St Lukes North
U13D	Roseville	10	def by	Norths Pirates Red	24	St Lukes North
U13E	Narrabeen	26	def	Bays	19	St Lukes North
U13F	Ryde	24	def	Central Eastwood	22	St Lukes North
U14A	Penrith 1	31	def	Vikings 1	10	Kingsdene Oval
U14B	Narrabeen	14	def by	Chatswood	19	Kingsdene Oval
U14C	Hunters Hill Black	33	def	Ryde	0	Kingsdene Oval
U14D	Burraneer	10	def by	Lindfield Tartans	17	Kingsdene Oval
U14E	Vikings 2	27	def	Central Eastwood Blue	14	Kingsdene Oval
U15A	Lindfield Tartans	41	def	Blacktown	17	Tryon Oval No 1
U15B	Southern Barbarians	26	def by	Hunters Hill Black	39	Tryon Oval No 1
U15C	Vikings 1	17	def	Narrabeen	15	Tryon Oval No 1
U15D	Wakehurst	12	def by	Easts Wallaroos	33	Tryon Oval No 1
U15E	Hills	26	def	Vikings 2	10	Tryon Oval No 1
U16A	Northern Barbarians	33	def	Canterbury	14	Pittwater Rugby Park
U16B	Forest	29	def	Collaroy Cougars	22	Pittwater Rugby Park
U16C	Burraneer	34	def	Roseville	14	Pittwater Rugby Park

## **Friday Night Competition**

U10FRI	Coogee Grey	14	def by	Rockdale Rangers	38	Latham Park Lower No 1
U11FRI	Rockdale Rangers	38	def	South Coogee White	0	Latham Park Lower No 1
U12FRI	Rockdale Rangers	19	def	South Coogee	7	Latham Park Lower No 1

Sydney Junior Rugby Union - U10A										
TEAM	Р	W	L	D	В	F	Α	Df	Pts	
Blacktown JRUFC	14	14	0	0	0	405	72	333	51	
Harbord Harlequins JRUFC	14	11	3	0	0	324	199	125	50	
Hills JRUFC	14	10	3	1	0	321	179	142	49	
Lane Cove Gold	14	9	5	0	0	347	223	124	46	
Collaroy Black	14	6	6	2	0	284	337	-53	42	
Seaforth Raiders JRUFC	14	5	8	1	0	208	249	-41	39	
Mosman Junior Rugby Club	14	2	12	0	0	145	380	-235	32	
Ryde JRUFC	14	1	13	0	0	124	455	-331	30	

## Sydney Junior Rugby Union - U10B

TEAM	Р	W	L	D	В	F	Α	Df	Pts
Bays JRUFC	14	10	2	2	0	275	165	110	50
Chatswood JRUFC	14	7	7	0	0	269	157	112	47
Manly Roos Rugby Club	14	9	5	0	0	322	194	128	46
Norwest JRUFC	14	9	5	0	0	315	214	101	46
Newport Breakers	14	7	7	0	0	245	225	20	42
Wahroonga Blacks	14	5	7	2	0	193	325	-132	40
U10 Tartans	14	4	10	0	0	188	268	-80	34
Forest JRUFC	14	3	11	0	0	208	352	-144	34

## Sydney Junior Rugby Union - U10C

Р	W	L	D	В	F	Α	Df	Pts
14	12	2	0	0	288	137	151	38
14	11	3	0	0	287	140	147	34
14	9	5	0	0	199	188	11	32
14	7	4	3	0	158	187	-29	32
14	8	6	0	0	241	139	102	30
14	8	5	1	0	150	238	-88	29
14	4	9	1	0	163	243	-80	25
14	0	14	0	0	109	323	-214	20
	14 14 14 14 14 14 14	14 12 14 11 14 9 14 7 14 8 14 8	14 12 2 14 11 3 14 9 5 14 7 4 14 8 6 14 8 5 14 4 9	14 12 2 0 14 11 3 0 14 9 5 0 14 7 4 3 14 8 6 0 14 8 5 1 14 4 9 1	14     12     2     0     0       14     11     3     0     0       14     9     5     0     0       14     7     4     3     0       14     8     6     0     0       14     8     5     1     0       14     4     9     1     0	14     12     2     0     0     288       14     11     3     0     0     287       14     9     5     0     0     199       14     7     4     3     0     158       14     8     6     0     0     241       14     8     5     1     0     150       14     4     9     1     0     163	14     12     2     0     0     288     137       14     11     3     0     0     287     140       14     9     5     0     0     199     188       14     7     4     3     0     158     187       14     8     6     0     0     241     139       14     8     5     1     0     150     238       14     4     9     1     0     163     243	14         12         2         0         0         288         137         151           14         11         3         0         0         287         140         147           14         9         5         0         0         199         188         11           14         7         4         3         0         158         187         -29           14         8         6         0         0         241         139         102           14         8         5         1         0         150         238         -88           14         4         9         1         0         163         243         -80

### Sydney Junior Rugby Union - U10D

TEAM	Р	W	L	D	В	F	Α	Df	Pts
Narrabeen JRUFC	14	8	6	0	0	214	92	122	38
Bays JRUFC	13	9	4	0	1	278	149	129	34
Sylvania JRUFC	13	6	6	1	1	234	170	64	34
St Ives JRUFC	13	5	8	0	1	167	205	-38	34
Roseville JRUFC	13	7	6	0	1	95	179	-84	30

## Sydney Junior Rugby Union - U10E1

TEAM	Р	VV	L	ט	В	F	Α	Df	Pts
Balmain Black	14	13	1	0	0	213	80	133	28
Blue Mountains	14	12	2	0	0	211	99	112	24
Wests	14	10	4	0	0	177	132	45	22
Central Eastwood	13	7	6	0	1	187	145	42	20
Seaforth Raiders	14	4	10	0	0	106	266	-160	16
Chatswood	14	5	9	0	0	103	275	-172	16

## Sydney Junior Rugby Union - U10E2

TEAM	Р	W	L	D	В	F	Α	Df	Pts
Oatley JRUFC	14	10	4	0	0	213	113	100	26
Northern Barbarians	13	7	6	0	1	233	122	111	24
Hills	10	6	4	0	0	197	155	42	24
Dee Why JRUFC	14	4	10	0	0	147	145	2	22
Hornsby JRU	14	3	11	0	0	80	275	-195	16
Dundas Valley	11	0	11	0	0	105	165	-60	10

### Sydney Junior Rugby Union - U10F

-,,										
TEAM	Р	W	L	D	В	F	Α	Df	Pts	
Narrabeen JRUFC	13	9	3	1	1	253	147	106	37	
North Rocks JRUFC	12	6	5	1	2	224	132	92	35	
Manly Roos Rugby Club	13	8	4	1	1	178	112	66	35	
Bays JRUFC	14	7	6	1	0	341	129	212	33	
Collaroy White	12	5	7	0	1	165	197	-32	26	
Mosman Junior Rugby Club	12	2	10	0	1	135	269	-134	24	
Newport Dolphins	13	1	12	0	1	95	293	-198	24	
Harbord Harlequins	14	3	11	0	0	0	112	-112	8	

#### Sydney Junior Rugby Union - U10G

Cydnor tragby Chick Cite										
TEAM	Р	W	L	D	В	F	Α	Df	Pts	
Wakehurst JRC	14	12	1	1	0	496	164	332	53	
Petersham JRC	14	11	2	1	0	421	141	280	51	
Forest White	13	8	3	2	1	336	181	155	48	
Norths Pirates Black	14	9	5	0	0	256	261	-5	44	
St Ives JRUFC	14	7	7	0	0	308	321	-13	42	
Dural Rugby Club	14	6	8	0	0	325	378	-53	40	
Seaforth Raiders JRUFC	13	6	7	0	0	340	373	-33	38	
Wahroonga Golds	14	5	9	0	0	229	375	-146	38	
Bays JRUFC	14	1	13	0	0	102	496	-394	30	
Hawkesbury Valley	13	3	10	0	0	220	371	-151	28	

### Sydney Junior Rugby Union - U10H

TEAM	Р	W	L	D	В	F	Α	Df	Pts
Lane Cove Blue	14	11	2	1	0	479	212	267	51
U10 Highlanders	14	10	4	0	0	423	217	206	48
Manly Roos Rugby Club	14	10	4	0	0	375	333	42	48
Hunters Hill White JRUFC	14	7	5	2	0	379	252	127	42
Forest Black	13	4	9	0	0	137	394	-257	38
Balmain Gold	14	4	9	1	0	348	331	17	37
Drummoyne JRUFC	14	4	10	0	0	248	446	-198	36
Killara-West Pymble Gold	14	2	12	0	0	238	442	-204	32



Sydney Junior Rugby Union - U11A											
TEAM	Р	W	L	D	В	F	Α	Df	Pts		
Oatley JRUFC	13	12	1	0	1	429	187	242	54		
Western Raptors JRUFC	13	11	2	0	1	354	136	218	52		
Seaforth Raiders JRUFC	13	9	4	0	1	447	160	287	48		
Culturation IDLIEC	4.2		_	_	4	420	227	100	4.0		

18 **52** 87 **48** 0 1 420 237 183 **46** Harbord Harlequins JRUFC 13 4 9 0 1 195 355 -160 **38** 13 5 13 3 5 8 0 1 72 257 -185 **36** 3 10 0 1 194 439 -245 **36** Dural Rugby Club Narrabeen JRUFC

Sydney	Junior	Rugby	Union	-	U11B

TEAM	Р	W	L	D	В	F	Α	Df	Pts
Hills JRUFC	14	14	0	0	0	388	108	280	40
Wahroonga Blacks	14	7	7	0	0	310	200	110	34
Newport Breakers	13	8	4	1	1	189	194	-5	33
Forest JRUFC	13	6	6	1	1	162	190	-28	31
Mosman Junior Rugby Club	13	7	6	0	1	188	221	-33	30
Lindfield Tartans	12	2	10	0	1	92	129	-37	28
Wests JRUFC	13	7	6	0	1	226	183	43	27
Manly Roos Rugby Club	14	5	9	0	0	106	237	-131	24
Chatswood JRUFC	13	2	11	0	1	75	274	-199	24

### Sydney Junior Rugby Union - U11C

TEAM	Р	W	L	D	В	F	Α	Df	Pts
Allambie Jets Rugby Union	14	13	0	1	0	326	147	179	39
Seaforth Raiders JRUFC	14	10	3	1	0	303	141	162	35
St Ives JRUFC	14	9	5	0	0	294	251	43	34
Bays JRUFC	14	7	6	1	0	286	221	65	33
11s Penrith RSLJRUC	14	6	7	1	0	157	252	-95	29
North Rocks JRUFC	14	8	6	0	0	246	244	2	28
Hunters Hill Black JRUFC	14	6	8	0	0	273	289	-16	28
Norths Pirates Red	14	4	10	0	0	215	247	-32	28
Lane Cove Gold	14	2	12	0	0	172	283	-111	24
Burraneer JRUFC	14	1	13	0	0	162	359	-197	22

## Sydney Junior Rugby Union - U11D

TEAM	Р	W	L	D	В	F	Α	Df	Pts
Hornsby	14	13	1	0	0	358	113	245	38
Western Raptors	14	10	3	1	0	386	96	290	36
Killara-West Pymble Blue	13	11	2	0	1	380	184	196	36
Ryde	14	9	5	0	0	224	295	-71	30
Collaroy Cougars	14	5	9	0	0	209	313	-104	28
Balmain Black	14	6	8	0	0	124	311	-187	26
Drummoyne	13	4	9	0	0	217	330	-113	20
Dee Why	13	3	10	0	0	131	387	-256	20

### Sydney Junior Rugby Union - U11E

Syanicy same: mage, cine									
	Р	W	L	D	В	F	Α	Df	Pts
Newport Dolphins	14	13	1	0	0	276	93	183	40
Easts Wallaroos JRUFC	13	10	3	0	1	343	126	217	38
Dural Rugby Club	14	8	5	1	0	195	184	11	30
Norwest JRUFC	14	4	10	0	0	243	247	-4	28
Wakehurst JRC	14	4	9	1	0	204	231	-27	28
Blacktown JRUFC	13	6	7	0	1	241	272	-31	28
Hornsby JRU	14	5	9	0	0	228	329	-101	24
Petersham JRC	14	2	12	0	0	137	385	-248	22

#### Sydney Junior Rugby Union - U11F

TEAM	Р	W	L	D	В	F	Α	Df	Pts
Wahroonga Gold	14	11	3	0	0	276	123	153	36
Pittwater Junior Rugby Club	14	11	2	1	0	320	134	186	35
St Ives JRUFC	14	11	2	1	0	259	232	27	35
Manly Roos Rugby Club	14	7	7	0	0	216	226	-10	32
U11 Highlanders	14	5	9	0	0	283	225	58	30
Sylvania JRUFC	13	6	6	1	0	253	308	-55	30
Harbord Harlequins JRUFC	14	1	13	0	0	123	303	-180	22
Penrith RSL Junior Rugby Union	13	0	13	0	1	136	315	-179	20

### Sydney Junior Rugby Union - U12A

Р	W	L	D	В	F	Α	Df	Pts
14	13	1	0	0	556	150	406	54
10	10	0	0	1	448	135	313	52
14	10	4	0	0	386	269	117	48
14	10	4	0	0	300	262	38	44
14	2	12	0	0	179	420	-241	32
14	2	12	0	0	164	489	-325	32
14	2	12	0	0	98	492	-394	32
14	7	7	0	0	352	266	86	27
	14 10 14 14 14 14 14	14 13 10 10 14 10 14 10 14 2 14 2 14 2	14 13 1 10 10 0 14 10 4 14 10 4 14 2 12 14 2 12 14 2 12	14     13     1     0       10     10     0     0       14     10     4     0       14     10     4     0       14     2     12     0       14     2     12     0       14     2     12     0	14     13     1     0     0       10     10     0     0     1       14     10     4     0     0       14     10     4     0     0       14     2     12     0     0       14     2     12     0     0       14     2     12     0     0       14     2     12     0     0	14     13     1     0     0     556       10     10     0     0     1     448       14     10     4     0     0     386       14     10     4     0     0     300       14     2     12     0     0     179       14     2     12     0     0     164       14     2     12     0     0     98	14     13     1     0     0     556     150       10     10     0     0     1     448     135       14     10     4     0     0     386     269       14     10     4     0     0     300     262       14     2     12     0     0     179     420       14     2     12     0     0     164     489       14     2     12     0     0     98     492	14         13         1         0         0         556         150         406           10         10         0         0         1         448         135         313           14         10         4         0         0         386         269         117           14         10         4         0         0         300         262         38           14         2         12         0         0         179         420         -241           14         2         12         0         0         164         489         -325           14         2         12         0         0         98         492         -394

## Sydney Junior Rugby Union - U12B

TEAM	Р	W	L	D	В	F	Α	Df	Pts
Seaforth Raiders JRUFC	12	10	1	1	2	272	81	191	53
Central Eastwood JRUFC	12	10	2	0	2	300	150	150	52
Chatswood JRUFC	13	9	4	0	1	304	216	88	48
Forest JRUFC	12	5	6	1	2	231	252	-21	43
Mosman Junior Rugby Club	13	4	9	0	1	186	256	-70	38
Bays JRUFC	13	3	10	0	1	214	322	-108	36
Wahroonga Blacks	12	0	12	0	2	116	346	-230	32

## Sydney Junior Rugby Union - U12C

TEAM	Р	W	L	D	В	F	Α	Df	Pts
Norwest JRUFC	14	13	0	1	0	394	114	280	39
Wests JRUFC	14	11	3	0	0	293	131	162	36
Newport Dolphins	14	8	5	1	0	195	150	45	33
Hawkesbury Valley JRUFC	13	9	4	0	1	331	167	164	32
Blue Mountains JRUFC	14	9	5	0	0	290	222	68	30
Lane Cove Gold	14	4	10	0	0	242	212	30	28
Norths Pirates Red	14	3	11	0	0	126	423	-297	22
Manly Roos Rugby Club	14	1	13	0	0	34	281	-247	20

### Sydney Junior Rugby Union - U12D

TEAM	Р	W	L	D	В	F	Α	Df	Pts
Petersham JRC	13	12	1	0	1	369	169	200	38
Burraneer JRUFC	13	11	2	0	1	357	183	174	38
Oatley JRUFC	13	9	3	1	1	346	166	180	35
Dural Rugby Club	13	7	6	0	1	360	170	190	34
Sylvania JRUFC	13	6	7	0	1	310	195	115	32
Drummoyne JRUFC	12	5	7	0	2	188	311	-123	28
Dee Why JRUFC	14	5	8	1	0	281	388	-107	27
Hunters Hill Black JRUFC	12	1	11	0	2	106	360	-254	24
Hills JRUFC	13	2	11	0	1	145	403	-258	24

## Sydney Junior Rugby Union - U12E

TEAM	Р	W	L	D	В	F	Α	Df	Pts
Balmain Gold	13	10	2	1	1	375	159	216	39
North Rocks	13	8	4	1	1	296	126	170	37
Clovelly	13	10	2	1	1	289	142	147	36
Ryde	14	9	4	1	0	326	210	116	34
Lindfield Highlanders	14	6	6	2	0	264	215	49	31
Mosman Junior Rugby Club	12	4	8	0	0	141	188	-47	31
Seaforth Raiders	14	3	11	0	0	155	337	-182	26
Wahroonga Golds	14	2	11	1	0	191	290	-99	24
Northern Barbarians	13	3	9	1	1	135	289	-154	23
Collaroy White	14	3	11	0	0	140	352	-212	22

### Sydney Junior Rugby Union - U12F

TEAM	Р	W	L	D	В	F	Α	Df	Pts
Wakehurst JRC	14	13	1	0	0	585	189	396	54
Forest JRUFC	14	10	4	0	0	383	223	160	48
Bays JRUFC	14	9	4	1	0	392	328	64	47
Balmain Black	14	8	6	0	0	331	292	39	44
Newport Sharks	14	6	8	0	0	270	308	-38	40
Chatswood JRUFC	14	5	8	1	0	342	369	-27	39
Lane Cove Blue	14	3	11	0	0	319	517	-198	34
Hunters Hill White JRUFC	14	1	13	0	0	163	559	-396	30

Sydney Junior Rugby Union - U13A

TEAM	Р	W	L	D	В	F	Α	Df	Pts
Wests JRUFC Pirates	12	11	1	0	2	375	170	205	54
Hills JRUFC	13	11	2	0	1	563	157	406	47
Western Raptors JRUFC	12	5	6	1	2	214	279	-65	43
13s Penrith RSLJRUC	12	6	6	0	1	188	253	-65	40
Myrtle Green Warriors Greens	13	5	8	0	1	251	330	-79	38
Canterbury JRUFC	13	4	9	0	1	327	491	-164	38
Blacktown JRUFC	13	3	9	1	1	238	428	-190	37

Sydney Junior Rugby Union - U13B

TEAM	Р	W	L	D	В	F	Α	Df	Pts
Forest 2018	14	10	4	0	0	502	257	245	48
Vikings Gold	14	9	4	1	0	368	264	104	47
Burraneer JRUFC	14	10	3	1	0	261	227	34	45
Wahroonga Blacks	14	7	5	2	0	299	220	79	42
Chatswood JRUFC	12	3	9	0	1	182	401	-219	32
U13 Tartans	14	0	14	0	0	114	429	-315	26

Sydney Junior Rugby Union - U13C

TEAM	Р	W	L	D	В	F	Α	Df	Pts
Rocks Barbarians Black	13	10	2	1	1	473	168	305	51
Newport Breakers	13	10	3	0	1	340	245	95	50
Ryde	14	10	4	0	0	443	233	210	48
Easts Wallaroos	13	8	4	1	1	378	241	137	45
Lane Cove Gold	14	7	7	0	0	334	349	-15	42
Mosman	13	4	9	0	1	280	473	-193	38
Hills	14	2	12	0	0	235	458	-223	32

Sydney Junior Rugby Union - U13D

TEAM	Р	W	L	D	В	F	Α	Df	Pts
Roseville JRUFC	14	7	6	1	0	256	202	54	33
Norths Pirates Red	13	10	2	1	1	320	209	111	32
St Ives JRUFC	14	9	5	0	0	263	161	102	32
Hornsby JRU	14	9	4	1	0	262	180	82	31
Norwest Hawkes	13	5	7	1	1	189	230	-41	27
Drummoyne JRUFC	14	1	13	0	0	82	390	-308	20

Sydney Junior Rugby Union - U13E

Р	W	L	D	В	F	Α	Df	Pts
14	12	2	0	0	481	97	384	40
13	11	2	0	1	327	221	106	38
13	6	7	0	1	288	247	41	34
12	5	7	0	2	321	255	66	32
13	6	7	0	1	297	286	11	32
13	8	5	0	1	212	222	-10	30
13	4	9	0	1	267	356	-89	26
14	6	8	0	0	139	325	-186	24
14	4	10	0	0	200	404	-204	24
14	0	14	0	0	0	112	-112	8
	14 13 13 12 13 13 13 14 14	14 12 13 11 13 6 12 5 13 6 13 8 13 4 14 6 14 4	14 12 2 13 11 2 13 6 7 12 5 7 13 6 7 13 8 5 13 4 9 14 6 8 14 4 10	14     12     2     0       13     11     2     0       13     6     7     0       12     5     7     0       13     6     7     0       13     8     5     0       13     4     9     0       14     6     8     0       14     4     10     0	14     12     2     0     0       13     11     2     0     1       13     6     7     0     1       12     5     7     0     2       13     6     7     0     1       13     8     5     0     1       13     4     9     0     1       14     6     8     0     0       14     4     10     0     0	14     12     2     0     0     481       13     11     2     0     1     327       13     6     7     0     1     288       12     5     7     0     2     321       13     6     7     0     1     297       13     8     5     0     1     212       13     4     9     0     1     267       14     6     8     0     0     139       14     4     10     0     0     200	14         12         2         0         0         481         97           13         11         2         0         1         327         221           13         6         7         0         1         288         247           12         5         7         0         2         321         255           13         6         7         0         1         297         286           13         8         5         0         1         212         222           13         4         9         0         1         267         356           14         6         8         0         0         139         325           14         4         10         0         0         200         404	14         12         2         0         0         481         97         384           13         11         2         0         1         327         221         106           13         6         7         0         1         288         247         41           12         5         7         0         2         321         255         66           13         6         7         0         1         297         286         11           13         8         5         0         1         212         222         -10           13         4         9         0         1         267         356         -89           14         6         8         0         0         139         325         -186           14         4         10         0         0         200         404         -204

Sydney Junior Rugby Union - U13F

Sydney Junior Rugby Union - U13F												
TEAM	Р	W	L	D	В	F	Α	Df	Pts			
Newport Dolphins	13	11	2	0	1	346	136	210	36			
Wakehurst JRC	14	7	6	1	0	314	163	151	35			
Central Eastwood JRUFC	13	8	4	1	1	260	228	32	35			
Ryde JRUFC	14	7	7	0	0	224	304	-80	30			
Forest JRUFC	13	7	6	0	1	239	285	-46	28			
Vikings Blue	14	3	10	1	0	226	252	-26	27			
Chatswood JRUFC	14	3	10	1	0	217	309	-92	25			
Dee Why JRUFC	13	2	11	0	1	227	376	-149	24			

Sydney Junior Rugby Union - U14A

TEAM	Р	W	L	D	В	F	Α	Df	Pts
14s Penrith 1	14	13	0	1	0	523	79	444	45
Vikings 1	14	7	7	0	0	266	387	-121	42
Dural Rugby Club	14	6	7	1	0	347	265	82	39
Blacktown JRUFC	14	2	10	2	0	182	496	-314	34
Wahroonga Blacks	14	11	2	1	0	362	215	147	31
Myrtle Green Warriors Greens	14	4	9	1	0	208	229	-21	25
Penrith RSL 2	14	5	9	0	0	143	350	-207	7
Sylvania JRUFC	14	7	5	2	0	343	274	69	5

Sydney Junior Rugby Union - U14B

TEAM	Р	W	L	D	В	F	Α	Df	Pts
Narrabeen JRUFC	13	11	2	0	1	360	141	219	38
Chatswood JRUFC	13	11	2	0	1	319	129	190	38
Petersham JRC	13	7	6	0	1	300	168	132	32
North Rocks JRUFC	13	4	9	0	1	286	299	-13	28
Drummoyne JRUFC	14	4	10	0	0	169	424	-255	17
Myrtle Green Warriors Whites	14	5	9	0	0	86	359	-273	16

Sydney Junior Rugby Union - U14C

	_								
TEAM	Р	W	L	D	В	F	Α	Df	Pts
Hunters Hill Black JRUFC	14	12	2	0	0	316	131	185	38
Newport Breakers	14	9	5	0	0	270	205	65	34
Ryde JRUFC	14	9	5	0	0	304	241	63	32
St Patrick's JRUFC	14	8	6	0	0	264	264	0	32
Forest JRUFC	14	5	9	0	0	213	310	-97	28
Sylvania JRUFC	14	6	8	0	0	202	222	-20	26
Mosman Junior Rugby Club	14	7	7	0	0	236	288	-52	26
Easts Wallaroos JRUFC	14	2	12	0	0	131	275	-144	22

Sydney Junior Rugby Union - U14D

TEAM	Р	W	L	D	В	F	Α	Df	Pts
Burraneer JRUFC	14	12	2	0	0	304	91	213	38
Lindfield U14 Tartans	14	12	2	0	0	152	95	57	36
Dundas Valley JRUFC	14	8	6	0	0	302	247	55	30
Lane Cove	14	5	9	0	0	209	241	-32	28
Collaroy Cougars	14	4	10	0	0	182	338	-156	24
Chatswood JRUFC	14	5	9	0	0	172	245	-73	20

Sydney Junior Rugby Union - U14E

TEAM	Р	W	L	D	В	F	Α	Df	Pts
Vikings 2	14	9	5	0	0	283	79	204	36
Central Eastwood Blue	14	9	5	0	0	196	180	16	34
Wahroonga Golds	14	5	9	0	0	243	192	51	30
Central Eastwood White	14	4	10	0	0	176	242	-66	24
Dural Rugby Club	14	4	10	0	0	192	327	-135	24
Petersham JRC	14	2	12	0	0	155	309	-154	24

Sydney Junior Rugby Union - U15A/B

TEAM	Р	W	L	D	В	F	Α	Df	Pts
Lindfield Tartans (A)	14	11	3	0	0	349	140	209	38
Northern Barbarians (A)	14	10	4	0	0	403	200	203	34
Blacktown (A)	14	8	6	0	0	237	187	50	32
Southern Barbarians (B)	14	9	5	0	0	297	271	26	30
Hunters Hill Black (B)	14	7	7	0	0	184	227	-43	28
Myrtle Green Warriors Green (A)	14	5	9	0	0	243	256	-13	26
Burraneer (B)	14	7	7	0	0	133	236	-103	22
Mosman (B)	14	6	8	0	0	135	385	-250	22

Sydney Junior Rugby Union - U15C

TEAM	Р	W	L	D	В	F	Α	Df	Pts
Vikings 1	14	10	4	0	0	303	134	169	38
Narrabeen JRUFC	14	12	2	0	0	294	129	165	38
Wests JRUFC	14	10	4	0	0	270	175	95	34
Forest U15C 2018	14	10	4	0	0	275	154	121	32
Collaroy Cougars JRUFC	14	5	8	1	0	271	246	25	28
Blue Mountains	14	4	10	0	0	163	249	-86	28
Chatswood	14	6	8	0	0	192	311	-119	28
Dural Blue	14	3	10	1	0	143	273	-130	24
Newport Junior Rugby Club	13	3	10	0	0	165	273	-108	22
Balmain Wolves	13	3	10	0	0	103	314	-211	16

Sydney Junior Rugby Union - U16A

TEAM	Р	W	L	D	В	F	Α	Df	Pts
Northern Barbarians	14	13	1	0	0	435	119	316	52
Canterbury JRUFC	14	10	4	0	0	438	264	174	44
Drummoyne JRUFC	14	7	6	1	0	364	324	40	43
Lane Cove JRU	14	7	7	0	0	397	303	94	42
Gordon Barbarians	14	5	9	0	0	249	492	-243	36
Vikings	13	6	7	0	1	217	361	-144	35
Sylvania JRUFC	14	3	9	2	0	394	467	-73	34
16s Penrith RSLIRUC	13	5	7	1	1	184	326	-142	34

Sydney Junior Rugby Union - U16B/C

TEAM	Р	W	L	D	В	F	Α	Df	Pts
Newport Breakers (B)	13	10	2	1	1	238	120	118	38
Collaroy Cougars (B)	13	9	3	1	1	338	99	239	37
Ryde (B)	13	9	4	0	1	245	181	64	34
Forest (B)	12	6	5	1	2	289	129	160	33
Hornsby (B)	13	6	7	0	1	241	170	71	32
Burraneer (C)	13	8	4	1	1	193	183	10	32
Myrtle Green Warriors Greens (B)	14	8	6	0	0	221	214	7	28
Norwest (B)	13	3	10	0	1	162	266	-104	28
Dural Rugby Club (C)	13	3	10	0	1	109	310	-201	26
Roseville (C)	12	1	11	0	1	94	328	-234	22
Hawkesbury Valley (C)	11	2	9	0	2	93	223	-130	20

Sydney Junior Rugby Union - U15D

TEAM	Р	W	L	D	В	F	Α	Df	Pts
Myrtle Green Warriors Whites	13	7	5	1	1	180	136	44	25
Easts Wallaroos JRUFC	13	8	5	0	1	163	121	42	24
Dee Why JRUFC	12	8	4	0	2	107	140	-33	22
Wakehurst JRC	13	6	5	2	1	139	156	-17	21
Lane Cove	12	3	9	0	2	142	178	-36	20

Sydney Junior Rugby Union - U15E

-,,									
TEAM	Р	W	L	D	В	F	Α	Df	Pts
Hills 2018	11	7	4	0	2	115	40	75	24
Vikings 2	13	7	6	0	1	164	94	70	24
Dural Barbarians	13	5	8	0	1	158	104	54	22
U15 Highlanders	12	3	9	0	1	101	180	-79	18
St Ives JRUFC	12	1	10	1	2	70	190	-120	18

Sydney Junior Rugby Union - Opens

Sydney Junior Rugby Officia	Орспа								
TEAM	Р	W	L	D	В	F	Α	Df	Pts
Newport Breakers	14	14	0	0	0	564	134	430	56
Vikings	14	9	4	1	0	460	345	115	45
Gordon Barbarians	14	6	8	0	0	403	335	68	40
Newport Pirates	14	4	9	1	0	225	432	-207	37
Forest JRUFC	14	5	9	0	0	235	388	-153	34
Northern Beaches Rats	14	3	11	0	0	272	525	-253	34

## FRIDAY COMPETITION TABLES

Sydney Junior Rugby Union - U10FRIDAY

TEAM	Р	W	L	D	В	F	Α	Df	Pts
South Coogee Red	14	13	1	0	0	585	112	473	54
Rockdale Rangers	13	13	0	0	0	668	32	636	52
Coogee Grey	14	11	3	0	0	511	130	381	50
Burraneer Blue	13	11	2	0	0	500	138	362	48
South Coogee White	14	10	4	0	0	408	194	214	48
Clovelly Blue	14	9	5	0	0	344	238	106	46
Maroubra Missiles Red	14	7	7	0	0	306	240	66	42
Clovelly Black	14	6	8	0	0	231	299	-68	40
Coogee White	14	3	10	1	0	145	473	-328	35
Clovelly White	14	3	11	0	0	143	421	-278	34
Petersham Blue	14	2	11	1	0	95	564	-469	33
Burraneer Gold	13	3	10	0	0	122	493	-371	32
Coogee Black	13	3	10	0	0	141	461	-320	30
Maroubra Missiles Black	14	1	13	0	0	102	506	-404	30

Sydney Junior Rugby Union - U11FRIDAY

TEAM	Р	W	L	D	В	F	Α	Df	Pts
Rockdale Rangers	13	13	0	0	1	566	67	499	56
Clovelly White	13	11	1	1	1	494	81	413	53
South Coogee White	13	8	3	2	1	397	160	237	48
Burraneer Gold	11	8	3	0	2	260	282	-22	46
Clovelly Red	12	7	5	0	1	332	240	92	42
Coogee White	12	5	7	0	2	259	327	-68	40
Clovelly Blue	12	5	6	1	1	279	342	-63	39
Coogee Black	13	4	9	0	1	227	345	-118	38
Menai	13	2	11	0	1	148	462	-314	32
Canterbury	13	3	10	0	1	188	380	-192	30
Burraneer White	11	0	11	0	2	79	543	-464	30

Sydney Junior Rugby Union - U12FRIDAY

TEAM	Р	W	L	D	В	F	Α	Df	Pts
Rockdale Rangers	13	12	1	0	0	530	131	399	50
South Coogee	13	10	3	0	0	384	115	269	44
Clovelly Blue	14	7	7	0	0	310	284	26	42
Coogee Black	14	7	7	0	0	279	369	-90	42
Burraneer Blue	14	4	10	0	0	230	457	-227	36
Menai JRUFC	14	1	13	0	0	221	598	-377	26